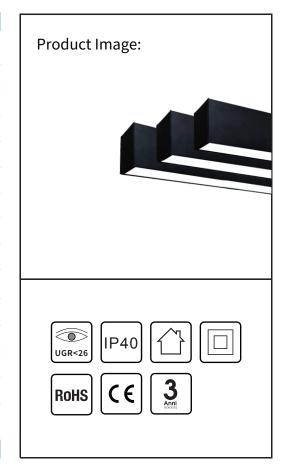
TECHNICAL DATA SHEET

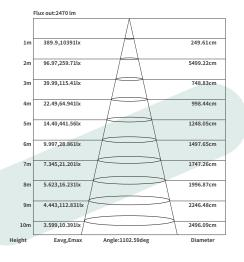


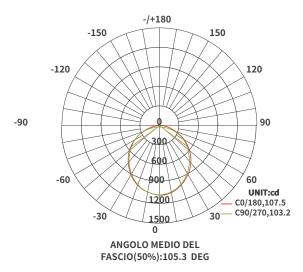
Caratteristiche:

- The luminaire is made from non-insulating aluminum.
- · It can be modulated in different ways according to requirements.
- $\cdot \ \, Ideal for exhibitions, galleries, bars, cafes, restaurants \ and \ other \ commercial \ premises.$

Technical Parameters:	
Model	SLL001-A
Potenza	7.5W
PF	0.9
CRI	≥80
ССТ	4000K
CEfficiency Light	100lm/w
Lumen	750lm
Corner	110°
UGR	<26
Size	L250*W55*H75mm
Color	Nero
Input Voltage	220V-240V
IP Protection	IP40
Warranty	3 years
Certification	CE, RoHS







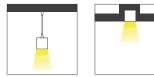






Installation method

Installation mode





Steel suspension cable



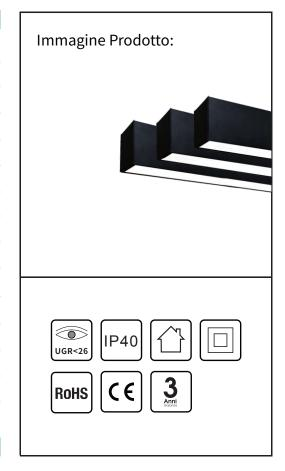
TECHNICAL DATA SHEET

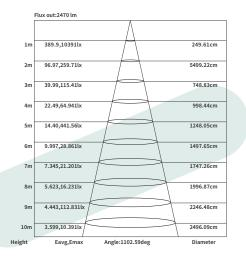


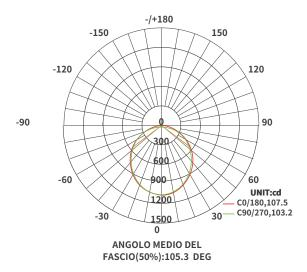
Caratteristiche:

- · .The luminaire is made from non-insulating aluminum.
- · .It can be modulated in different ways according to requirements.
- $\cdot \ . Ideal \ for \ exhibitions, galleries, bars, cafes, restaurants \ and \ other \ commercial \ premises.$


Technical Parameters:	
Model	SLL001-A
Power	15W
PF	0.9
CRI	≥80
ССТ	4000K
Luminous efficiency	88lm/w
Lumen	1320lm
Corner	110°
UGR	<26
Size	L500*W55*H75mm
Color	Nero
Input Voltage	220V-240V
IP Protection	IP40
Warranty	3 years
Certificazione	CE, RoHS











Installation method





Steel suspension cable





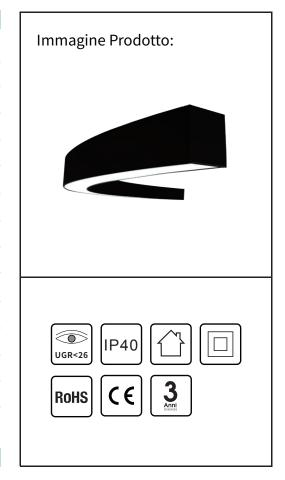
TECHNICAL DATA SHEET.




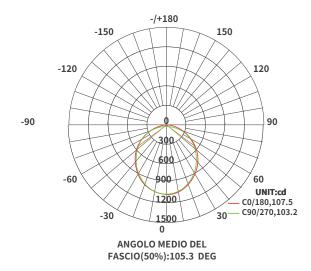
Caratteristiche:

- · .The luminaire is made from non-insulating aluminum.
- $\dot{}\,$.It can be modulated in different ways according to requirements.
- $\cdot \ \, Ideal for exhibitions, galleries, bars, cafes, restaurants \ and \ other \ commercial \ premises.$

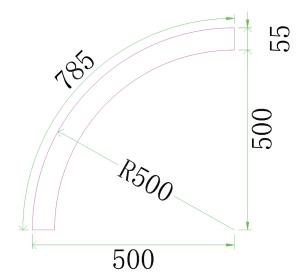
Technical Parameters:	
Model	SLL001-A
Power	24W
PF	0.9
CRI	≥80
ССТ	4000K
Luminous efficiency	87lm/w
Lumen	2080lm
Corner	110°
UGR	<26
Size	L500*W55*H75mm
Colore	Black
Input Voltage	220V-240V
Protezione IP	IP40
Warranty	3 Years
Certification	CE, RoHS













Installation method:

Installation mode







Steel suspension cable



TECHNICAL DATA SHEET KOSOON®

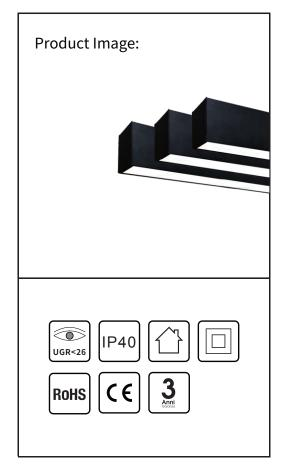


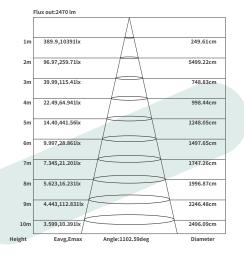
Caratteristiche:

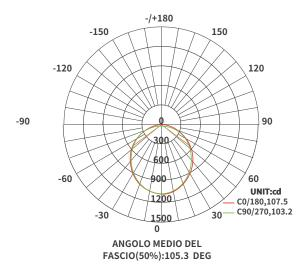
Modello: SLL001-A

- The luminaire is made from non-insulating aluminum.
- · It can be modulated in different ways according to requirements.
- $\cdot \ \, \text{Ideal for exhibitions, galleries, bars, cafes, restaurants and other commercial premises.}$

Technical parameters:	
Model	SLL001-A
Power	30W
PF	0.9
CRI	≥80
ССТ	4000K
Luminous efficiency	92lm/w
Lumen	2760lm
Corner	110°
UGR	<26
Size	L1000*W55*H75mm
Color	Black
Input Voltage	220V-240V
IP Protection	IP40
Warranty	3 years
Certi6ca°iloe	CE, RoHS





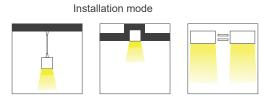


SLL003-A (110°)





Installation method:



Steel suspension cable



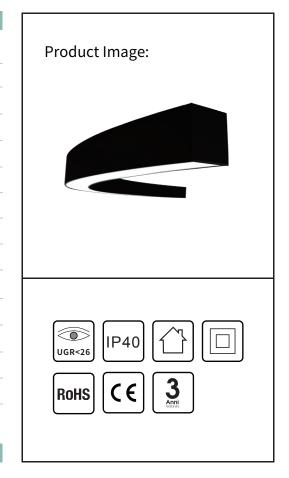
TECHNICAL DATA SHEET.




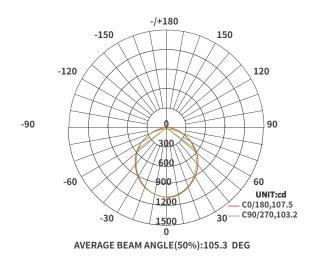
Caratteristiche:

- The luminaire is made from non-insulating aluminum.
- · It can be modulated in different ways according to requirements.
- $\cdot \ \, \text{Ideal for exhibitions, galleries, bars, cafes, restaurants and other commercial premises.}$

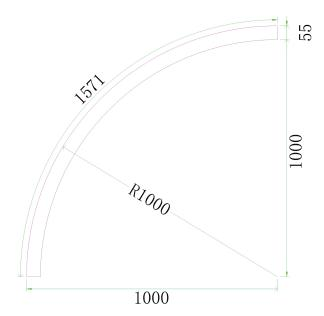
Technical Parameters:	
Model	SLL001-A
Power	48W
PF	0.9
CRI	≥80
ССТ	4000K
Luminous efficiency	102lm/w
Lumen	4890lm
Corner	110°
UGR	<26
Size	L1000*W55*H75mm
Color	White
Input Voltage	220V-240V
IP Protection	IP40
Warranty	3 years
Certificazione	CE, RoHS













Installation method

Installation mode







Steel suspension cable

